



Prescribing Controversies: An Updated Review and Meta-Analysis on Combined/Alternating Use of Ibuprofen and Paracetamol in Febrile Children

Giulia Trippella¹, Martina Ciarcià¹, Maurizio de Martino² and Elena Chiappini^{3*}

¹ Department of Health Sciences, Post-Graduate School of Pediatrics, Anna Meyer Children's University Hospital, University of Florence, Florence, Italy, ² Department of Health Sciences, University of Florence, Florence, Italy, ³ Division of Pediatric Infectious Disease, Department of Health Sciences, Anna Meyer Children's University Hospital, University of Florence, Florence, Italy

OPEN ACCESS

Edited by:

Martin Chalumeau, Université Paris Descartes, France

Reviewed by:

Eitan Naaman Berezin, Santa Casa de São Paulo, Brazil Adriana Yock-Corrales, Dr. Carlos Sáenz Herrera National Children's Hospital, Costa Rica

> *Correspondence: Elena Chiappini elena.chiappini@unifi.it

Specialty section:

This article was submitted to General Pediatrics and Pediatric Emergency Care, a section of the journal Frontiers in Pediatrics

Received: 19 October 2018 Accepted: 15 May 2019 Published: 05 June 2019

Citation:

Trippella G, Ciarcià M, de Martino M and Chiappini E (2019) Prescribing Controversies: An Updated Review and Meta-Analysis on Combined/Alternating Use of Ibuprofen and Paracetamol in Febrile Children. Front. Pediatr. 7:217. doi: 10.3389/fped.2019.00217 **Background:** Ibuprofen and paracetamol are the only antipyretics recommended in febrile children. According to international guidelines the choice of the drug should rely on the child's individual characteristics, while a controversial issue regards the combined or alternate use of the two drugs.

Objective: To compare the efficacy and safety of combined or alternating use of ibuprofen and paracetamol in children.

Methods: A systematic review of literature was performed on Medline and Embase databases. The included studies were randomized controlled trials analyzing the efficacy of combined or alternating therapy with antipyretics in febrile children vs. monotherapy. A meta-analysis was performed to measure the effect of treatment on child's temperature and discomfort. Adverse effects were analyzed as secondary outcome.

Results: Nine studies were included, involving 2,026 children. Mean temperature was lower in the combined therapy group at 1 h (mean difference: -0.29° C; 95%Cl: -0.45 to -0.13) after the initial administration of therapy. No statistical difference was found in mean temperature at 4 and 6 h from baseline. A significant difference was found in the proportion of children reaching apyrexia at 4 and 6 h with the combined treatment (RR: 0.18, 95%Cl: 0.06 to 0.53, and 0.10, 95%Cl: 0.01–0.71, respectively) and at 6 h with alternating treatment (RR: 0.30, 95% Cl: 0.15–0.57), compared to children treated with monotherapy. The child's discomfort score was slightly lower with alternating therapy vs. monotherapy. The pooled mean difference in the number of medication doses per child used during the first 24 h was not significantly different among groups.

Discussion: Combined or alternating therapy resulted more effective than monotherapy in reducing body temperature. However, the benefit appeared modest and probably not clinically relevant. The effect on child discomfort and number of doses of medication

1

was modest as well. According to our findings, evidences are not robust enough to encourage combined or alternating paracetamol and ibuprofen instead of monotherapy to treat febrile children, reinforcing the current recommendation of most of the international guidelines.

Keywords: children, antipyretics, fever, ibuprofen, paracetamol, acetaminophen

INTRODUCTION

Fever is a physiologic host defense mechanism to infections. It is one of the most common symptoms in children and it is usually associated with a self-limiting viral infection (1). However, it leads to frequent concerns for parents and caregivers, which may result in "fever phobia," over-treatment and incorrect management of the febrile child (2–5). Most experts support the use of antipyretics in febrile children with the main purpose to alleviate the child's discomfort, when present, rather than to achieve normothermia (6).

Ibuprofen and paracetamol are the only antipyretics recommended in febrile children, basing on abundant evidence of their efficacy and safety profile. A recent systematic literature review (7), including eight studies on 1,632 children, concluded that both drugs are equally effective in reducing fever and discomfort in children. Other literature reports, including two meta-analyses (8, 9), observed a similar safety profile (10). In a meta-analysis of 19 studies, no significant difference was observed between the two drugs in the incidence of adverse events in febrile children (0.82; 95% CI 0.60–1.12) (9).

According to guidelines recommendations, the choice of the drug should rely on the child's individual characteristics, such as age, underlying clinical conditions, co-medications (11).

A controversial issue regards the combined or alternate use of the two drugs. Combined therapy is defined as the simultaneous administration of the two drugs, while alternating therapy is the administration of both drugs at different time points. Epidemiological studies reported that these practices are widespread among pediatricians, nurses, pharmacists, and caregivers, in different countries. In a recent Italian survey, 12% of 800 interviewed pediatricians declared combined or alternating prescription habit (12). Higher proportions have been reported in Switzerland (65%), USA (50%), Turkey (91%), and Spain (69%) (13–15).

However, there is uncertainty about whether combined/alternate therapy is superior to the single drug therapy, especially in terms of discomfort reduction and about adverse effect profile. Potential renal and liver toxicity caused by the additive effects of drug metabolites in children has been suggested. Moreover, some authors underlined the possibility that caregivers will either not receive or not understand dosing instructions, increasing the potential for inaccurate dosing or overdosing. Finally, it has been argued that the combination strategy is mainly driven by the healthcare professionals' and caregivers' fever phobia and it could be limited with targeted educational interventions (16, 17).

According to a French cross-sectional observational study (18), combination treatment was associated with: parents' profession being a farmer, possibly related to the difficulty in implementing recommendations in rural areas; a diagnosis of particularly painful (otitis, pharyngitis) and feverish diseases (influenza); child's temperature major than 39°C, probably due to the persistence of fever phobia. Furthermore, the study revealed that parents' knowledge and practices in managing fever symptoms frequently differ from recommendations (18, 19).

The rational for the combined or alternate use of ibuprofen and paracetamol is that a synergism between the two drugs is plausible, given their different mechanisms of action (17). The combination of paracetamol and ibuprofen has been found to be effective in a variety of acute pain states, including postoperative pain, dysmenorrhea, musculoskeletal pain, and tooth removal associated pain (17). This is particularly important considering that discomfort and pain relief is the main objective of fever treatment. Several clinical trials and systematic reviews have been published with the aim to explore the effect of combined/alternate therapy on temperature control and child's discomfort, but results are contrasting (20, 21).

A 2013 Cochrane Review of six studies, involving 915 participants, concluded that some evidence exists that combined or alternate antipyretic therapy may be slightly superior at reducing temperatures than monotherapy. Nonetheless, evidence for improvements in child's discomfort, which should be the primary aim of treatment, were poor. Moreover, the authors identified concerns regarding the safety of combined and alternating therapy: even if no serious adverse events were documented in the trials, no study had sufficient power in terms of number of participants to make a definitive statement about frequency of severe adverse effects (22).

Currently the alternate use of two antipyretics is discouraged by several guidelines with the exception of the UK-NICE (23) and South Australian CPGs (24). These two guidelines permit the alternate use only if the discomfort persists or recurs after the administration of one antipyretic.

On the other hand, the Canadian (25), Italian (11), New Zealand (26) and South African (27) guidelines discourage this practice in every case, while the US guidelines (28) state that there is insufficient evidence to support or refute the routine use of combined/alternating treatment and "practitioners who follow this practice should counsel parents carefully regarding proper formulation, dosing and dosing intervals, and emphasize the child's comfort instead of reduction of fever" (29). The current international guidelines are summarized in **Table 1** (30).

Hereby, we perform an updated systematic review and meta-analysis regarding the efficacy and safety of combined or

TABLE 1 | Management of fever guidelines (from 29, modified).

Guidelines	AAP	SIP	South- Africa	NICE	NSW	SA	wно	CANADA
Country	USA	Italy	South Africa	UK	New Zealand	South Australian		Canada
Year	2011	2016	2013	2013	2010	2013	2013	2013
Age of target population	Not specified	0–18 years	Not specified	<5 years	1 month–5 years	<3 years	<5 years	Not-specified
SPECIFIC RECOMMEN	IDATIONS							
Combination of paracetamol/ibuprofen is not recommended	X (1)	~	v	~	nr	v	nr	V (3)
Alternating paracetamol/ibuprofen is not recommended	X (1)	~	v	X (2)	v	¥ (2)	nr	V (3)

✔Agree.

XDisagree.

nr, not reported.

(1) Insufficient evidence to support or refute the routine use of combination treatment.

(2) Alternating the two drugs is possible if the discomfort persists or recurs using only one antipyretic.

(3) Do not alternate between using acetaminophen and ibuprofen as this can lead to dosing errors.

alternate use of antipyretics in children, in order to provide a state-of-the art summary, 5 year after the 2013 Cochrane review (22).

MATERIALS AND METHODS

Study Design

A systematic review was performed according to the Cochrane handbook guidelines (31). The aim of the review was to assess the efficacy and safety of combined or alternating use of ibuprofen and paracetamol vs. monotherapy in febrile children. The included studies were evaluated qualitatively and quantitatively with a meta-analysis. The PRISMA guideline recommendations were used to report this systematic review and meta-analyses (32).

Search Strategy

On September 2018, the MEDLINE and EMBASE databases were searched.

In MEDLINE the following search strategy was used: (ibuprofen AND (fever OR pyrexia OR hyperthermia OR temperature OR febrile OR feverish) AND (infan* OR child* OR pediatric* OR pediatric* OR adolescen*).

In EMBASE the used search strategy was: "ibuprofen":ab,ti AND ("fever":ab,ti OR "pyrexia":ab,ti OR "hyperthermia":ab,ti OR "temperature":ab,ti OR "febrile":ab,ti OR "feverish":ab,ti) AND ("infan*":ab,ti OR "child*":ab,ti OR "pediatric*":ab,ti OR "pediatric*":ab,ti OR "adolescen*":ab,ti) AND AND ("clinical trial"/de OR "controlled clinical trial"/de OR "prospective study"/de OR "randomized controlled trial"/de OR "randomized controlled trial (topic)"/de).

An additional research was conducted on Google Scholar and the references of relevant articles were further crosschecked. No language restriction or publication date restrictions were applied.

Inclusion Criteria

Studies were considered eligible whether they presented the following characteristics: (1) study design consisting in randomized controlled trial (RCT), open or blinded; (2) population sample represented by children aged 18 or less; (3) one of the arms of therapy consisting of combined or alternating antipyretics for fever treatment; (4) available data to measure the effect of therapy.

Selection of Studies

Titles and abstracts were screened to identify eligible studies. Then, the full text of all potentially relevant articles was analyzed for further evaluation. Two investigators (GT and EC) independently reviewed and evaluated every study. Disagreements were resolved by consensus.

Data Extraction and Definitions

The following information was extracted: publication year, country of origin, characteristics of population sample, diagnostic measures of fever, types of intervention, outcome measures.

Types of interventions were: combined therapy vs. ibuprofen or paracetamol alone, alternating therapy vs. ibuprofen or paracetamol alone, or combined therapy vs. alternating therapy.

The primary outcome measures were: mean temperature and proportion of febrile children at one, 4 and 6 h after administration of initial antipyretic, child discomfort evaluated by stress scores (the Non-communicating Children's Pain Checklist, NCCPC) and number of doses of medication given. The NCCPC score is a validate measure of pain and discomfort in children who are unable to speak about their pain (33). Adverse effects of treatments were analyzed as secondary outcome.

Regarding mean reduction in body temperature, there is no international consensus on the definition of a clinically significant reduction. Some authors have stated that only differences of at least 1° C could be considered meaningful (34–36).

Data extraction from the selected articles were carried out independently by two investigators (GT and EC).

Risk of Bias Assessment

The risk of bias for the studies were assessed using the Cochrane Risk of Bias tool, which is a domain-based evaluation, consisting in six domains: sequence generation, allocation concealment, blinding, missing outcome data, selective outcome reporting, and other sources of bias. Two other potential sources of bias were assessed: the potential influence of funding agencies and relevant disproportions in baseline characteristics among groups (31).

Statistical Analysis

Meta-analyses were performed for studies reporting similar outcome measures, labeling data by comparisons (combined therapy vs. single agent, alternating therapy vs. single agent, combined therapy vs. alternating therapy).

For continuous outcomes, the mean, and standard deviation of each group were extracted. Then, data were analyzed using mean differences (MD) and 95% confidence intervals (CI). For dichotomous outcomes, the number of events and the number of patients analyzed for each group were extracted. Risk ratio (RR) was used to report pooled results, with 95% CI.

The magnitude of heterogeneity between studies was expressed by the I² index. I² values of 50% were considered to represent moderate heterogeneity, I² values between 50 and 75% substantial heterogeneity and >75% considerable heterogeneity. The Chi2 test was also used to evaluate heterogeneity, with a P < 0.1 to represent significant heterogeneity (37).

Estimates of effect were combined using a random-effects model when moderate heterogeneity existed and a fixed-effect model when there was no heterogeneity.

Due to the small number of studies included in the metaanalyses, data were not enough to build funnel plots. Hence, publication bias was not tested.

The statistical analyses were performed using Review Manager 5 (38).

Levels of Evidence Assessment

The Grading of Recommendation, Assessment, Development, and Evaluation (GRADE) Working Group recommendations (39) were followed to assess the quality of evidence, using the GRADEpro GDT (Guideline Development Tool) (40).

RESULTS

Literature Screening

The initial search identified 528 records, 393 from MEDLINE database and 135 from EMBASE database, of which 96 were duplicates. One additional record was identified using Google Scholar as search engine. Eleven studies met inclusion criteria after abstracts and titles were evaluated. Two of these studies were excluded because data were not reported or not relevant to the analyses. Nine randomized trial were judged eligible and included

in the analysis. The search results and the selection process are shown in **Figure 1** (34–36).

Study Characteristics

This review included three additional studies (36, 41, 42) compared to the 2013 Cochrane review. The included studies were nine RCTs, open or blinded. Patients were a total of 2,026 children, aged 6 months to 14 years, presenting with fever. Settings were emergency departments, pediatric departments or outpatient clinics and services.

The majority of studies defined fever as a body temperature \geq 38°C. Only one study considered children with temperature \geq 37.8°C as febrile (43).

For temperature measurement, two studies used axillary thermometers (41, 43), two studies used tympanometric thermometers (34, 36), one study used temporal artery thermometers (44), two studies used rectal thermometers (45, 46), and one study used oral thermometers with children >2 years old and rectal thermometers with children <2 years (47). One study did not mention the method used to assess body temperature (42).

In all studies, therapy was administered orally. Seven studies used paracetamol at dose of 15 mg/kg (34, 36, 42–45, 47), one study at a dose of 10 mg/kg (41) and one study at a dose of 12.5 mg/kg (46). Seven studies used ibuprofen at a dose of 10 mg/kg (36, 41–45, 47), two studies at a dose of 5 mg/kg (34, 46). In one study, half of every group received initial loading with paracetamol [25 mg/kg] and the other half received initial loading with ibuprofen (10 mg/kg) (46).

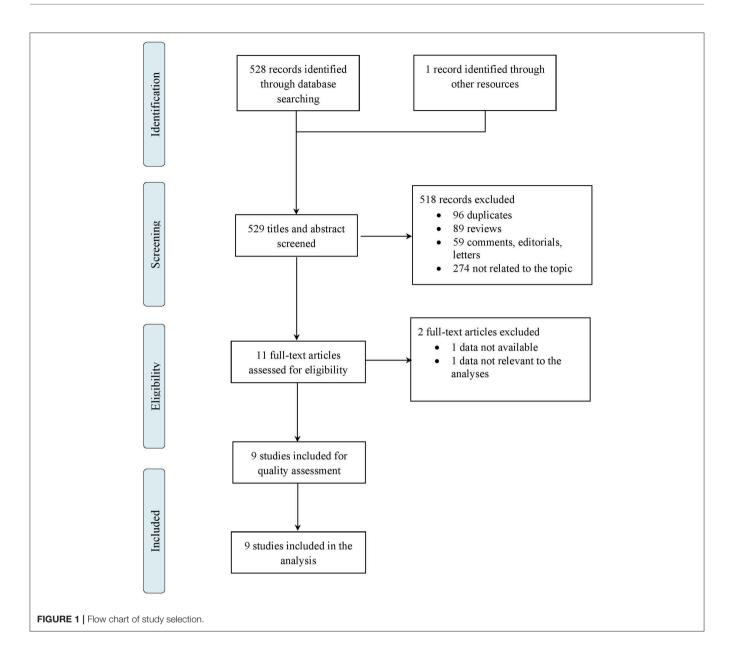
Four studies compared combined therapy vs. ibuprofen and paracetamol alone (34, 36, 42, 43), two studies compared alternating therapy vs. ibuprofen and paracetamol alone (41, 46), one study compared alternating therapy vs. ibuprofen alone (45), one study compared alternating therapy vs. paracetamol alone (47), one study compared combined and alternating therapy vs. ibuprofen alone and alternating therapy vs.

Primary outcome measures included: child's body temperature, proportion of children with refractory fever, scores of child discomfort and amount of antipyretic used at different time points. Other outcome measures were: time spent in department, number of emergency department visits, absence from daycare, recurrence of fever, symptom checklist, parental perception of efficacy, incidence of adverse effects.

Study characteristics are summarized in Table 2.

Risk of Bias Assessment

The results and summary of risk of bias assessment for included studies are shown in **Figures 2**, **3**. The majority of included studies presented low risk of bias. Performance bias (blinding of participants and personnel) was the dominant cause of high risk of bias, with two studies (36, 41) presenting high risk, because not all the investigators were blinded to the intervention, and one study (46) unclear risk of bias. One study had a high risk of bias regarding blinding of outcome assessment because all investigators were un-blinded (41). Selection bias was high in one study (34), because the authors decided not to report data on mean temperature at hour 2 and on time spent on the unit.



Effects of Interventions

Analyses were performed for the following comparisons: alternating therapy vs. single agent, combined therapy vs. single agent and combined vs. alternating therapy (**Tables 3**, **4**). We decided to present only the analyses that included additional studies, compared to the analyses reported in the previous Cochrane review (22).

Combined Therapy vs. Single Agent

Five studies (34, 36, 42–44) compared therapy with paracetamol and ibuprofen together at baseline and single agent therapy. Outcome measures were: proportion of children remaining febrile and mean temperature at one, 4 and 6 h from baseline.

No statistical difference was found in the proportion of children remaining febrile at 1 h after the initial administration of therapy (RR 0.46, with 95% CI 0.20–1.07, 133 participants, two trials). Proportion of children remaining febrile after 4 and 6 h from baseline was lower in the combined therapy groups. RR was 0.18 at 4 h (with 95% CI 0.06–0.53, 289 participants, three trials) and 0.10 at 6 h (with 95% CI 0.01–0.71, 40 participants, one trial) (**Figure 4**).

Mean temperature was lower in the combined therapy group at 1 h after the initial administration of therapy (MD -0.29, CI -0.45 to -0.13, 163 participants, two trials). No statistical difference was found in mean temperature at 4 h (MD -0.12, CI -0.34 to 0.10, 713 participants, three trials) and 6 h (MD -0.04, CI -0.13 to 0.05, 580 participants, two trials) from baseline (**Figure 5**).

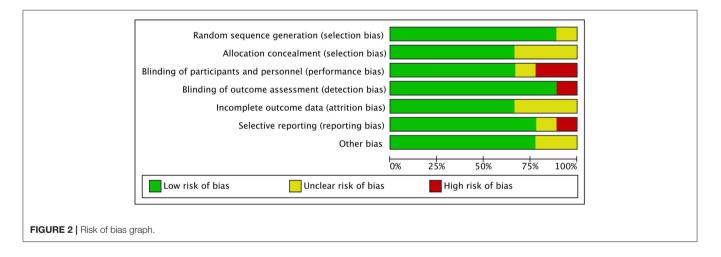
TABLE 2 | Characteristics of the included studies.

References	Country/setting	Patients	Diagnosis of fever	Intervention	Outcomes
Erlewyn- Lajeunesse et al. (34)	UK/single center – ED	123 children aged 6 months to 10 years with temperature > 38°C	tympanometric thermometer	Group 1: paracetamol 15 mg/kg single dose Group 2: ibuprofen 5 mg/kg single dose Group 3: paracetamol 15 mg/kg + ibuprofen 5 mg/kg single dose of each	Primary1. Temperature at 1 h Secondary1. Temperature at 2 h2. Time spent in department
Hay et al. (43)	UK/multi-center- 35 primary care sites and households	156 children aged 6 months to 6 years with temperature between 37.8°C and up to 41°C	axillary thermometer	Group A: paracetamol 15 mg/kg every 4–6 h Group B: ibuprofen 10 mg/kg every 6–8 h Group C: paracetamol + ibuprofen	 Primary 1. Min without fever (<37.2°C) in the first 4 h 2. Proportion of children normal or the discomfort scale at 48 h Secondary 1. Time to fever clearance in the first 24 h 2. Time spent without fever over 24 h 3. Proportion of children without fever associated symptoms: discomfort reduced activity, reduced appetite and disturbed sleep at 48 h and day 5 4. Adverse effects
Kramer et al. (47)	USA/single center—pediatric clinic	38 children aged 6 months to 6 years with temperature > 38°C	children > 2 years oral, children < 2 years rectal thermometer	Group A: paracetamol (15 mg/kg) alternated with placebo Group B: paracetamol (15 mg/kg) alternating with lbuprofen (10 mg/kg)	 Primary 1. Temperature at enrolment and h 3, 4, 5, 6 Secondary 1. Symptom checklist at h 3 and 4 2. Parental perception of efficacy at h 3 and 4
Luo et al. (41)	China/single center—ED and pediatric department	474 children aged 6 months to 5 years with temperature > 38.5 C	axillary thermometer	Group 1: alternating acetaminophen 10 mg/kg per dose and ibuprofen 10 mg/kg per dose (acetaminophen with shortest interval of 4 h and ibuprofen with shortest interval 6 h and the shortest interval between acetaminophen and ibuprofen of 2 h) Group 2: acetaminophen 10 mg/kg per dose with shortest interval of 4 h Group 3: ibuprofen 10 mg/kg per dose with shortest interval of 6 h	 Primary 1. NCCPC scores throughout 24 h 2. Mean temperature throughout 24 h Secondary 1. Proportion of children with refractory fever for 4 h 2. Low body temperature 3. Antipyretic use 4. Incidence of adverse events
Nabulsi et al. (45)	Lebanon/multi- center—pediatric inpatient services	70 children aged 6 months to 14 years with temperature > 38.8°C	rectal thermometer	Control: ibuprofen 10 mg/kg followed by placebo 4 h later Treatment group: single oral dose ibuprofen 10 mg/kg followed by single oral dose paracetamol 15 mg/kg 4 h later	Primary 1. Proportion of children with normal body temperature at 6 h Secondary 1. Proportions of afebrile children at 7 and 8 h
Noori et al. (42)	Iran/single center – ED	540 children aged 6 months to 10 years terwith temperature between 38°C and 41°C	not specified	Group 1: acetaminophen 15 mg/kg/dose Group 2: ibuprofen 10 mg/kg/dose Group 3: a combination of acetaminophen plus ibuprofen	Primary 1. Temperature at 2–4–6 h
Paul et al. (44)	USA/single center—outpatient clinics and child day-care facilities	46 children aged 6 months to 8 years with temperature > 38.8°C	temporal artery thermometer	Group A: single dose ibuprofen 10 mg/kg (oral suspension 100 mg/5 mL) Group B: single dose acetaminophen 15 mg/kg (oral solution 160 mg/5 mL) plus ibuprofen 10 mg/kg Group C: ibuprofen 10 mg/kg at the beginning of the study followed by 15 mg/kg of acetaminophen 3 h later	Primary 1. Effect of treatment on temperature over 6 h

TABLE 2 | Continued

References	Country/setting	Patients	Diagnosis of fever	Intervention	Outcomes
Sarrell et al. (46)	Central Israel/multi- center—primary pediatric community ambulatory centers	480 children aged 6 to 36 months with temperature > 38.4°C	rectal thermometer	Group 1: paracetamol 12.5 mg/kg every 6 h Group 2: ibuprofen 5 mg/kg every 8 h Group 3: paracetamol 12.5 mg/kg/dose alternating with ibuprofen 5 mg/kg/dose every 4 h Half of every groups received initial loading with paracetamol (25 mg/kg) and the other half received initial loading with ibuprofen (10 mg/kg)	 Primary 1. Body temperature 2. Stress score 3. Amount of antipyretic used at the 3 day time point Secondary 1. Total days that a primary caretaker had to stay home from work 2. Recurrence of fever (≥37.8°C) within 5 and 10 days after initiation of treatment 3. Number of emergency department visits within 10 days of enrolment 4. Hepatic and renal function 5. Appearance of gastrointestinal symptoms or bleeding
Vyas et al. (36)	India/single center—pediatric department	99 children aged 6 months to 12 years with temperature > 38°C	tympanometric thermometer	Group 1: ibuprofen 10 mg/kg single dose Group 2: paracetamol 15 mg/kg single dose Group 3: paracetamol 15 mg/kg + ibuprofen 10 mg/kg single dose of each	 Primary Reduction in temperature at h 4 Secondary Percent reduction of temperature at h 4 Proportion of afebrile children at 1, 2, 3, and 4 h Adverse drug events occurring in the 4 h period

ED, emergency department, NCCPC, non-communicating children's pain checklist.

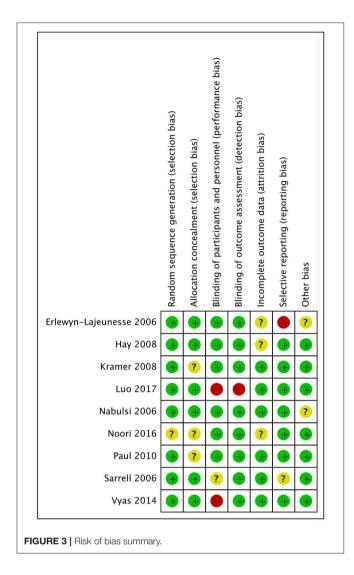


Alternating Therapy vs. Single Agent

Five studies (41, 44–47) compared alternating therapy with paracetamol and ibuprofen and single agent therapy. Outcome measures were: proportion of children remaining febrile at 4 and 6 h from baseline, NCCPC score and doses of medication per child at one, 2 and 3 days from baseline.

No statistical difference was found in the proportion of children remaining febrile at 4 h after the initial administration of therapy (RR 0.33 with 95% CI 0.07–1.43, 511 participants, two trials). Proportion of children remaining febrile after 6 h from baseline was lower in the alternating therapy group (RR 0.30 with 95% CI 0.15–0.57, 580 participants, three trials) (**Figure 6**).

Two studies (41, 46) evaluated NCCPC scores as measure of child discomfort. Even though Luo et al. (41) found no significant differences in mean NCCPC scores across groups, pooled data at day one revealed a statistically significant difference between alternating and single agent groups, with NCCPC scores being lower in children receiving alternating therapy than in children receiving either of the single agents (MD -1.32, 95% CI -2.47 to -0.17, 935 participants, two trials). According to Sarrell et al. (46), in the alternating therapy group NCCPC scores were lower also on days 2 (MD -3.76, 95% CI -4.18 to -3.34, 464 participants, one trial) and 3 (MD -3.64, 95% CI -4.08 to -3.20, 464 participants, one trial) (**Figure 7**).



The same two studies (41, 46) evaluated the mean number of doses of antipyretic per child. No statistical difference was found between groups in doses of antipyretic per child during the first 24 h (MD -0.44, 95% CI -1.34 to 0.47, 935 participants, two trials). Sarrell et al. (46) showed that children in the alternating group required fewer doses of antipyretic during day 2 (MD -1.39, 95% CI -2.29 to -0.49, 464 participants, one trial) and day 3 (MD -1.38, 95% CI -1.49 to -1.28, 464 participants, one trial) (**Figure 8**).

Adverse Events

Overall, no serious adverse events were observed in any studies. The reported non-severe adverse events were gastrointestinal symptoms (mainly nausea, abdominal pain, diarrhea, and vomiting) (36, 41, 43, 47), mild elevated liver enzymes and mild abnormal renal function, normalized by 14 day follow-up (46), skin rash (36, 41, 43), asthma (41). Those events were distributed similarly between the different comparison groups (**Table 5**).

TABLE 3 | Comparison 1: combined therapy vs. single agent.

Outcome or subgroup	Studies	Participants	Statistical method	Effect estimate
Proportion remaining febrile	3		RR (M-H, Random, 95% Cl)	Subtotals only
Hour 1	2	133	RR (M-H, Random, 95% Cl)	0.46 [0.20, 1.07]
Hour 4	3	289	RR (M-H, Random, 95% Cl)	0.18 [0.06, 0.53]
Hour 6	1	40	RR (M-H, Random, 95% Cl)	0.10 [0.01, 0.71]
Mean temperature (°C)	4		MD (IV, Random, 95% Cl)	Subtotals only
Hour 1	2	163	MD (IV, Random, 95% Cl)	-0.29 [-0.45, -0.13]
Hour 4	3	713	MD (IV, Random, 95% Cl)	-0.12 [-0.34, 0.10]
Hour 6	2	580	MD (IV, Random, 95% CI)	-0.04 [-0.13, 0.05]

RR, risk ratio; MD, mean difference.

TABLE 4 | Comparison 2: alternating therapy vs. single agent.

Outcome or subgroup	Studies	Participants	Statistical method	Effect estimate
Proportion remaining febrile	3		RR (M-H, Random, 95% Cl)	Subtotals only
Hour 4	2	511	RR (M-H, Random, 95% Cl)	0.33 [0.07, 1.43]
Hour 6	3	580	RR (M-H, Random, 95% Cl)	0.30 [0.15, 0.57]
NCCPC score	2		MD (IV, Random, 95% Cl)	-2.57 [-3.36, -1.79]
Day 1	2	935	MD (IV, Random, 95% Cl)	-1.32 [-2.47, -0.17]
Day 2	1	464	MD (IV, Random, 95% Cl)	-3.76 [-4.18, -3.34]
Day 3	1	464	MD (IV, Random, 95% Cl)	-3.64 [-4.08, -3.20]
Doses of medication per child	2		MD (IV, Random, 95% Cl)	-0.92 [-1.36, -0.48]
Day 1	2	935	MD (IV, Random, 95% Cl)	-0.44 [-1.34, 0.47]
Day 2	1	464	MD (IV, Random, 95% Cl)	-1.39 [-2.29, -0.49]
Day 3	1	464	MD (IV, Random, 95% Cl)	-1.38 [-1.49, -1.28]

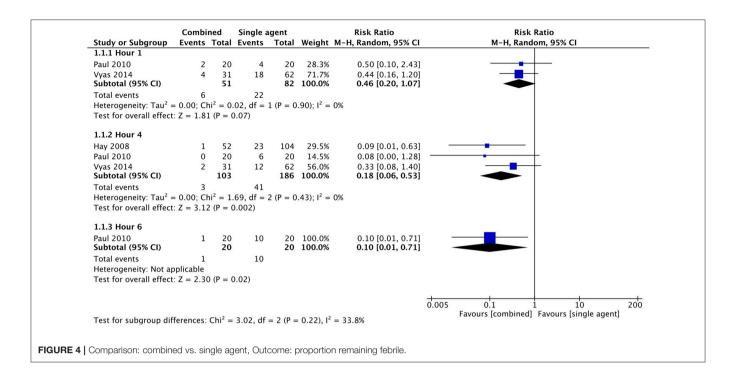
RR, risk ratio; MD, mean difference; NCCPC, non-communicating children's pain checklist.

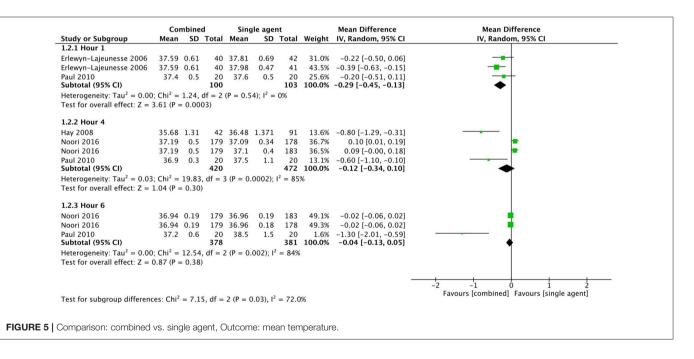
Quality of the Evidence

The quality of the evidence was low or very low for all outcomes except for two subgroups in the comparison combined therapy vs. single agent (proportion remaining febrile at 4 h, mean temperature at 1 h), which did not suffer of significant inconsistency or imprecision (**Tables 6**, 7; **Supplementary Tables 1**, 2).

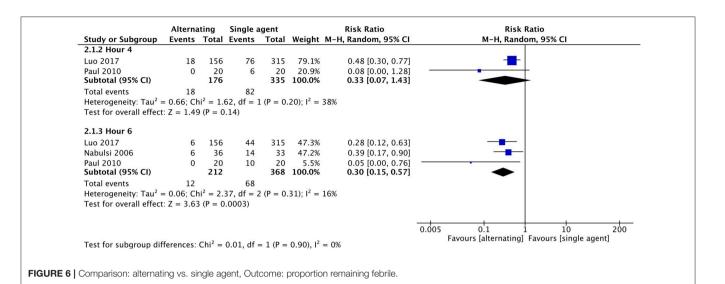
DISCUSSION

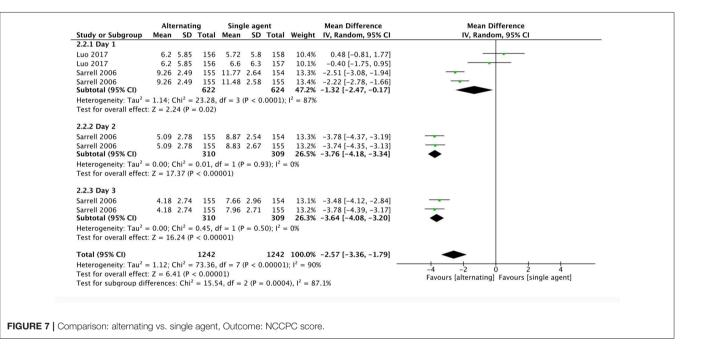
In the present study we updated literature findings regarding the efficacy and safety of combined/alternating use of antipyretics in





children, 5 years after the publication of the previous Cochrane review available at this regard (22). Several new additional studies were available, including one publication exploring the effect on the child's discomfort, which represents the main goal of antipyretic therapy in children. Even if, overall, the results of our systematic review are aligned with the ones presented in the previous Cochrane review (22), including the additional studies, some differences were observed. The main discrepancy concerns the effect of combined therapy on the mean temperature: while administering combined paracetamol and ibuprofen therapy to febrile children resulted in a lower mean temperature at 1 h after treatment, the mean difference in temperature at 4 and 6 h was no more statistically significant. Moreover, the reduction in body temperature reached after 1 h was small (0.29° C). Although there is no international consensus on the definition of a clinically relevant reduction in temperature, most authors





considered meaningful only reductions higher than 1° C. Thus, a reduction in temperature of 0.29° C can be considered as not clinically relevant.

There is, instead, a significant difference in the proportion of children reaching apyrexia at 4 and 6 h after combined treatment and at 6 h after alternating treatment, compared to children treated with monotherapy, consistently to previous findings (19). These results support the evidence that giving both paracetamol and ibuprofen, in a combined or alternating regimen, could be more effective in treating fever, compared to monotherapy alone. Nevertheless, the confidence interval of pooled results was wide, with a superior limit close to one, suggesting a possible imprecision of the point estimates. Regarding the NCCPC score, in this review the overall mean difference among groups was lower than the one reported in the 2013 Cochrane review, which was based on a single study. According to Luo et al. (41), indeed, there was no improvement on the child's discomfort during the first 24 h with alternating treatment vs. monotherapy. Moreover, the pooled mean difference in the number of medications per child used during the first 24 h was not significantly different.

During the follow-up period, no serious adverse events were observed. Furthermore, non-severe adverse events were spread similarly between groups. However, this study has not the statistical power to detect rare adverse drug reactions. Additional studies are needed to confirm the safety of combined or alternating therapy. Indeed, some studies revealed warning

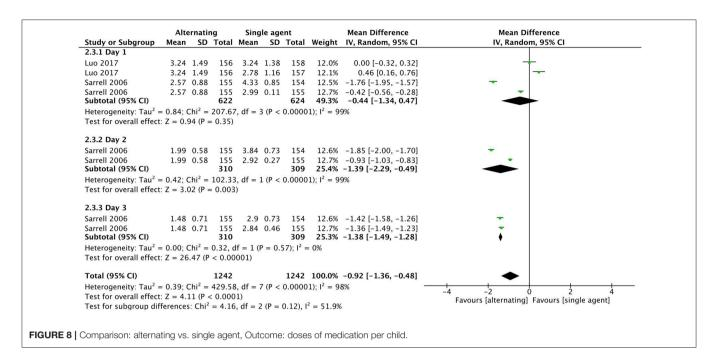


TABLE 5 | Adverse effects.

Studies	N	Duration of follow-up	Serious adverse events	Non-serious adverse events	
Erlewyn-Lajeunesse et al. (34)	123	2h	Not reported	Not reported	
Hay et al. (43)	156	5 days	5 admission to hospital, reasons not reported; no difference between groups	Paracetamol group: diarrhea, $n = 10$, vomiting, $n = 6$, rash, $n = 2$, cough, $n =$ ibuprofen group: diarrhea, $n = 9$, vomiting, $n = 3$, rash, $n = 2$; combination group: diarrhea, $n = 12$, vomiting, $n = 2$, rash, $n = 1$, cough, $n = 1$	
Kramer et al. (47)	38	6h	None observed	Diarrhea, flatulence, emesis, decreased appetite, epigastric pain, nausea, headache, insomnia; $n=8$, no difference between groups	
Luo et al. (41)	474	24 h	None observed	Paracetamol group: gastrointestinal symptoms, $n = 133$, rash, $n = 14$; ibuprofen group: gastrointestinal symptoms n=134, rash, $n = 13$, asthma, $n = 2$; alternating group: gastrointestinal symptoms, $n = 132$, rash, $n = 13$	
Nabulsi et al. (45)	70	8h	None observed	None observed	
Noori et al. (42)	540	6h	None observed	None observed	
Paul et al. (44)	46	6h	Not reported	Not reported	
Sarrell et al. (46)	480	14 days	None observed	Paracetamol group: mild elevated liver enzymes, $n = 4$, mild abnormal renal function, $n = 5$; ibuprofen group: mild elevated liver enzymes, $n = 2$, mild abnormal renal function, $n = 4$; alternating group: mild elevated liver enzymes, $n = 2$, mild abnormal renal renal function, $n = 5$; all normalized by 14 day follow up	
Vyas et al. (36)	99	4 h	None observed	Paracetamol group: vomiting, $n = 1$, abdominal pain, $n = 1$, (doubtful relationship to treatment); ibuprofen group: nausea, $n = 1$, abdominal pain, $n = 1$, maculopapular skin rash, $n = 1$, (possible relationship to treatment); combination group: vomiting, $n = 1$ (doubtful relationship to treatment), abdominal pain, $n = 2$, skin rash, $n = 1$ (possible relationship to treatment)	

signs regarding the safety of combined therapy, focusing on possible renal injury (48, 49).

Finally, some authors underlined that the risk of administration by the caregivers errors could be increased using combined or alternating therapy (11).

Limitations of the Study

This study shows some limitations. There was significant heterogeneity between studies, both in the population sample (age, etiology of fever, comorbidities), both in the methods used (doses of medications, regimens and frequency of administration, methods of measuring body

TABLE 6 | Summary of findings: combined therapy vs. single agent.

Outcomes Proportion remaining febrile—Hour 1	Anticipated abs	olute effects* (95% CI)	Relative effect (95% CI)	Certainty of the	
	Risk with single agent	Risk with combined	_	(studies)	evidence (GRADE)
	Stud	y population	RR 0.46 (0.20 to 1.07)	133 (2 RCTs)	⊕⊕⊝⊝ LOW
	268 per 1.000	123 per 1.000 (54 to 287)			
Proportion remaining febrile—Hour 4	Stud	y population	RR 0.18 (0.06 to 0.53)	289 (3 RCTs)	⊕⊕⊕⊝ MODERATE
	220 per 1.000	40 per 1.000 (13 to 117)			
Proportion remaining febrile—Hour 6	Stud	y population	RR 0.10 (0.01 to 0.71)	40 (1 RCT)	⊕⊝⊝⊝ VERY LOW
	500 per 1.000	50 per 1.000 (5 to 355)			
Mean temperature (°C)—Hour 1	The mean temperature (°C)—Hour 1 ranged from 37.6 to 37.98	MD 0.29 lower (0.45 lower to 0.13 lower)	-	203 (2 RCTs)	⊕⊕⊕⊝ MODERATE
Mean temperature (°C)—Hour 4	The mean temperature (°C)—Hour 4 ranged from 36.48 to 37.5	MD 0.12 lower (0.34 lower to 0.1 higher)	-	892 (3 RCTs)	⊕⊕⊝⊝ LOW
Mean temperature (°C)—Hour 6	The mean temperature (°C)—Hour 6 ranged from 36.96 to 38.5	MD 0.04 lower (0.13 lower to 0.05 higher)	-	759 (2 RCTs)	⊕⊕⊝⊜ LOW

*The risk in the intervention group (and its 95% confidence interval) is based on the assumed risk in the comparison group and the relative effect of the intervention (and its 95% Cl). Cl, Confidence interval; RR, Risk ratio; OR, Odds ratio; RCT Randomized Controlled Trial.

TABLE 7 | Summary of findings: alternating therapy vs. single agent.

Outcomes	Anticipated absol	ute effects* (95% CI)	Relative effect (95% CI)	N of participants	Certainty of the evidence (GRADE)
	Risk with single agent	Risk with alternating	_	(studies)	
Proportion remaining febrile—Hour 4	Study p	population	RR 0.33 (0.07 to 1.43)	511 (2 RCTs)	⊕⊕⊜⊜ LOW
	245 per 1.000	81 per 1.000 (17 to 350)			
Proportion remaining febrile—Hour 6	Study p	oopulation	RR 0.30 (0.15 to 0.57)	580 (3 RCTs)	⊕⊕⊝⊜ LOW
	185 per 1.000	55 per 1.000 (28 to 105)			
NCCPC score—Day 1	NCCPC score—Day 1 ranged from 5.72 to 11.77	MD 1.32 lower (2.47 lower to 0.17 lower)	-	1246 (2 RCTs)	⊕⊝⊝⊖ VERY LOW
NCCPC score—Day 2	NCCPC score—Day 2 ranged from 8.83 to 8.87	MD 3.76 lower (4.18 lower to 3.34 lower)	-	619 (1 RCT)	⊕⊕⊝⊝ LOW
NCCPC score—Day 3	NCCPC score—Day 3 ranged from 7.66 to 7.96	MD 3.64 lower (4.08 lower to 3.2 lower)	-	619 (1 RCT)	⊕⊕⊝⊝ LOW
Doses of medication per child—Day 1	The mean doses of medication per child—Day 1 ranged from 2.78 to 4.33	MD 0.44 lower (1.34 lower to 0.47 higher)	-	1246 (2 RCTs)	⊕⊝⊝⊝ VERY LOW
Doses of medication per child—Day 2	The mean doses of medication per child—Day 2 ranged from 2.92 to 3.84	MD 1.39 lower (2.29 lower to 0.49 lower)	-	619 (1 RCT)	⊕⊕⊝⊝ LOW
Doses of medication per child—Day 3	The mean doses of medication per child—Day 3 ranged from 2.84 to 2.9	MD 1.38 lower (1.49 lower to 1.28 lower)	-	619 (1 RCT)	⊕⊕⊝⊝ LOW

*The risk in the intervention group (and its 95% confidence interval) is based on the assumed risk in the comparison group and the relative effect of the intervention (and its 95% Cl). Cl, Confidence interval; RR, Risk ratio; OR. Odds ratio; RCT, Randomized Controlled Trial.

temperature). Due to the small number of trials, we could not quantify the impact of these variations. Moreover, the small number of trials did not allow us to build funnel plots and we could not exclude the possibility of publication bias. Finally, the quality of the evidence was generally poor.

CONCLUSION

According to results from our updated review, combined or alternating therapy resulted more effective than monotherapy in reducing body temperature. However, the benefit seems slighter than those reported in the previous 2013 Cochrane review (22), and probably not clinically relevant. Similar results were observed by pooling data from two studies evaluating the effect on the child's discomfort and number of doses of medication. To date, evidences are not enough to encourage combined or alternating paracetamol and ibuprofen instead of monotherapy to treat febrile children. Our updated meta-analysis results reinforce the current recommendations of most of the international guidelines, discouraging this prescription habit.

Further studies are needed, particularly RCT on a large sample of febrile children randomized into treatment groups (combined/alternated vs. single agent), in order to reach a clearer

REFERENCES

- Kramer MS, Naimark LE, Roberts-Bräuer R, McDougall A, Leduc DG. Risks and benefits of paracetamol antipyresis in young children with fever of presumed viral origin. *Lancet.* (1991) 337:591–4. doi: 10.1016/0140-6736(91)91648-E
- Crocetti M, Moghbeli N, Serwint J. Fever phobia revisited: have parental misconceptions about fever changed in 20 years? *Pediatrics*. (2001) 107:1241– 6. doi: 10.1542/peds.107.6.1241
- Karwowska A, Nijssen-Jordan C, Johnson D, Davies HD. Parental and health care provider understanding of childhood fever: a Canadian perspective. *CJEM*. (2002) 4:394–400. doi: 10.1017/S1481803500007892
- Betz MG, Grunfeld AF. 'Fever phobia' in the emergency department: a survey of children's caregivers. *Eur J Emerg Med.* (2006) 13:129– 33. doi: 10.1097/01.mej.0000194401.15335.c7
- Bertille N, Purssell E, Hjelm N, Bilenko N, Chiappini E, de Bont EGPM, et al. Symptomatic management of febrile illnesses in children: a systematic review and meta-analysis of parents' knowledge and behaviors and their evolution over time. *Front Pediatr.* (2018) 6:279. doi: 10.3389/fped.2018.00279
- Oyo-Ita treating 6. Meremikwu М. Paracetamol for Α. children. fever in Cochrane Database Svst Rev. (2002)2:CD003676. doi: 10.1002/14651858.CD003676
- Narayan K, Cooper S, Morphet J, Innes K. Effectiveness of paracetamol versus ibuprofen administration in febrile children: a systematic literature review. J Paediatr Child Health. (2017) 53:800–7. doi: 10.1111/jpc.13507
- Southey ER, Soares-Weiser K, Kleijnen J. Systematic review and metaanalysis of the clinical safety and tolerability of ibuprofen compared with paracetamol in paediatric pain and fever. *Curr Med Res Opin.* (2009) 25:2207–22. doi: 10.1185/03007990903116255
- Pierce CA, Voss B. Efficacy and safety of ibuprofen and acetaminophen in children and adults: a meta-analysis and qualitative review. *Ann Pharmacother.* (2010) 44:489–506. doi: 10.1345/aph.1M332
- Kanabar DJ. A clinical and safety review of paracetamol and ibuprofen in children. Inflammopharmacology. (2017) 25:1– 9. doi: 10.1007/s10787-016-0302-3
- 11. Chiappini E, Venturini E, Remaschi G, Principi N, Longhi R, Tovo PA, et al. Italian pediatric society panel for the management of fever in children. 2016 update of the Italian pediatric society guidelines for management of fever in children. *J Pediatr.* (2017) 177–183.e1. doi: 10.1016/j.jpeds. 2016.09.043
- Chiappini E, D'Elios S, Mazzantini R, Becherucci P, Pierattelli M, Galli L, et al. Adherence among Italian paediatricians to the Italian guidelines for the management of fever in children: a cross sectional survey. *BMC Pediatr.* (2013) 13:210. doi: 10.1186/1471-2431-13-210

estimate of effects, and large post-marketing surveillance studies, in order to detect any rare severe adverse drugs reaction.

AUTHOR CONTRIBUTIONS

EC conceptualized the study. GT and EC retrieved the pertinent literature, reviewed and revised the manuscript and take responsibility for the paper as a whole. GT and MC carried out the analyses and drafted the initial manuscript. EC supervised the analyses. MdM supervised the project and gave conceptual advice. All authors approved the final manuscript as submitted.

SUPPLEMENTARY MATERIAL

The Supplementary Material for this article can be found online at: https://www.frontiersin.org/articles/10.3389/fped. 2019.00217/full#supplementary-material

- Lava SA, Simonetti GD, Ramelli GP, Tschumi S, Bianchetti MG. Symptomatic management of fever by Swiss board-certified pediatricians: results from a cross-sectional, Web-based survey. *Clin Ther.* (2012) 34:250–6. doi: 10.1016/j.clinthera.2011.12.002
- Demir F, Sekreter O. Knowledge, attitudes and misconceptions of primary care physicians regarding fever in children: a cross sectional study. *Ital J Pediatr.* (2012) 38:40. doi: 10.1186/1824-7288-38-40
- Díez Domingo J, Burgos Ramírez A, Garrido García J, Ballester Sanz A, Moreno Carretero E. [Use of alternating antipyretics in the treatment of fever in Spain]. An Esp Pediatr. (2001) 55:503–10. doi: 10.1016/S1695-4033(01)77729-6
- Mayoral CE, Marino RV, Rosenfeld W, Greensher J. Alternating antipyretics: is this an alternative? *Pediatrics*. (2000) 105:1009– 12. doi: 10.1542/peds.105.5.1009
- Altman RD. A rationale for combining acetaminophen and NSAIDs for mild-to-moderate pain. *Clin Exp Rheumatol.* (2004) 22:110–7.
- Bertille N, Pons G, Khoshnood B, Fournier-Charrière E, Chalumeau M. Symptomatic management of fever in children: a national survey of healthcare professionals' practices in france. *PLoS ONE*. (2015) 10:e0143230. doi: 10.1371/journal.pone.0143230
- Bertille N, Fournier-Charrière E, Pons G, Chalumeau M. Managing fever in children: a national survey of parents' knowledge and practices in France. *PLoS ONE*. (2013) 8:e83469. doi: 10.1371/journal.pone.0083469
- combination 20. Malva RR. Does treatment with ibuprofen control? Emerg and acetaminophen improve fever Ann Med. (2013) 61:569-70. doi: 10.1016/j.annemergmed.2012. 10.025
- 21. Pereira GL, Dagostini JM, Pizzol Tda S. Alternating antipyretics in the treatment of fever in children: a systematic review of randomized clinical trials. *J Pediatr (Rio J)*. (2012) 88:289–96. doi: 10.2223/JPED.2204
- Wong T, Stang AS, Ganshorn H, Hartling L, Maconochie IK, Thomsen AM, et al. Combined and alternating paracetamol and ibuprofen therapyfor febrile children. *Cochrane Database Syst Rev.* (2013) 10:CD009572. doi: 10.1002/14651858.CD009572.pub2
- Davis T. NICE guideline: feverish illness in children—assessment and initial management in children younger than 5 years. Arch Dis Child Educ Pract Ed. (2013) 98:232–5. doi: 10.1136/archdischild-2013-304792
- 24. South Australian Paediatric Practice Guidelines. *Fever Without a Focus in Infants and Children Excluding the Newborn.* SA Child Health Clinical Network (2013).
- 25. Canadian Paediatric Society, Community Paediatrics Committee. Caring for Kids: Fever and Temperature Taking. Canadian Paediatric Society; 2013 [updated September 2013]. Available online at: http://www.caringforkids.cps. ca/handouts/fever_and_temperature_taking (accessed on 2 July 2014).

- 26. New SouthWales (NSW) Department of Health. Children and Infants with Fever Acute Management (2010).
- 27. Green R, Jeena P, Kotze S, Lewis H, Webb D, Wells M. Management of acute fever in children: guideline for community healthcare providers and pharmacists. *S Afr Med J.* (2013) 103:948–54. doi: 10.7196/SAMJ.7207
- Sullivan JE, Farrar HC. Section on clinical pharmacology and therapeutics, committee on drugs, fever and antipyretic use in children. *Pediatrics*. (2011) 127:580–7. doi: 10.1542/peds.2010-3852
- Wong T, Stang AS, Ganshorn H, Hartling L, Maconochie IK, Thomsen AM, et al. Cochrane in context: combined and alternating paracetamol and ibuprofen therapy for febrile children. *Evid Based Child Health.* (2014) 9:730– 2. doi: 10.1002/ebch.1979
- Chiappini E, Bortone B, Galli L, de Martino M. Guidelines for the symptomatic management of fever in children: systematic review of the literature and quality appraisal with AGREE II. *BMJ Open.* (2017) 7:e015404. doi: 10.1136/bmjopen-2016-015404
- Higgins JPT, Green S (editors). Cochrane Handbook for Systematic Reviews of Interventions Version 5.1.0. The Cochrane Collaboration (2011). Available online at: www.cochrane-handbook.org
- 32. Liberati A, Altman DG, Tetzlaff J, Mulrow C, Gøtzsche PC, Ioannidis JPA, et al. The PRISMA statement for reporting systematic reviews and meta-analyses of studies that evaluate health care interventions: explanation and elaboration. J Clin Epidemiol. (2009) 62:e1-34. doi: 10.1016/j.jclinepi.2009.06.006
- Breau LM, McGrath PJ, Camfield C, Rosmus C, Finley GA. Preliminary validation of an observational pain checklist for persons with cognitive impairments and inability to communicate verbally. *Dev Med Child Neurol.* (2000) 42:609–16. doi: 10.1017/S0012162200001146
- Erlewyn-Lajeunesse MD, Coppens K, Hunt LP, Chinnick PJ, Davies P, Higginson I M, et al. Randomised controlled trial of combined paracetamol and ibuprofen for fever. *Arch Dis Child.* (2006) 91:414– 6. doi: 10.1136/adc.2005.087874
- Hay AD, Redmond NM, Costelloe C, Montgomery AA, Fletcher M, Hollinghurst S, et al. Paracetamol and ibuprofen for the treatment of fever in children: the PITCH randomised controlled trial. *Health Technol Assess.* (2009) 13:1–163. doi: 10.3310/hta13270
- Vyas FI, Rana DA, Patel PM, Patel VJ, Bhavsar RH. Randomized comparative trial of efficacy of paracetamol, ibuprofen and paracetamol-ibuprofen combination for treatment of febrile children. *Perspect Clin Res.* (2014) 5:25– 31. doi: 10.4103/2229-3485.124567
- Higgins JP, Thompson SG. Quantifying heterogeneity in a meta-analysis. Stat Med. (2002) 21:1539–58. doi: 10.1002/sim.1186
- The Cochrane Collaboration. *Review Manager (RevMan). 5.0. Copenhagen:* The Cochrane Collaboration (2008).
- Guyatt GH, Oxman AD, Vist GE, Kunz R, Falck-Ytter Y, Alonso-Coello P. et al. GRADE: an emerging consensus on rating quality of evidence and strength of recommendations. *Br Med J.* (2008) 336:924–6. doi: 10.1136/bmj.39489.470347.AD
- GRADEpro GDT: GRADEpro Guideline Development Tool [Software]. McMaster University, (2015) (developed by Evidence Prime, Inc.). Available from gradepro.org.

- Luo S, Ran M, Luo Q, Shu M, Guo Q, Zhu Y, et al. Alternating acetaminophen and ibuprofen versus monotherapies in improvements of distress and reducing refractory fever in febrile children: a randomized controlled trial. *Paediatr Drugs*. (2017) 19:479–86. doi: 10.1007/s40272-017-0237-1
- 42. Noori NM, Miri-Aliabad G, Boryri T, Teimouri A, Soleimani G. Comparison of the effects of acetaminophen plus ibuprofen to treat fever than any of the two alone in febrile children. *Zahedan J Res Med Sci.* (2016) 18:e7952. doi: 10.17795/zjrms-7952
- Hay AD, Costelloe C, Redmond NR, Montgomery AA, Fletcher M, Hollinghurst S, et al. Paracetamol and ibuprofen for the treatment of fever in children (PITCH): randomised controlled trial. *Br Med J.* (2008) 337:a1302. doi: 10.1136/bmj.a1302
- 44. Paul IM, Sturgis SA, Yang C, Engle L, Watts H, Berlin CM Jr. Efficacy of standard doses of ibuprofen alone, alternating, and combined with acetaminophen for the treatment of febrile children. *Clin Ther.* (2010) 32:2433–40. doi: 10.1016/j.clinthera.2011. 01.006
- 45. Nabulsi M, Tamim H, Mahfoud Z, Itani M, Sabra R, Chamseddine F, et al. Alternating ibuprofen and acetaminophen in the treatment of febrile children: a pilot study. *BMC Med.* (2006) 4:b3540. doi: 10.1186/1741-7015-4-4
- 46. Sarrell EM,Wielunsky E, Cohen HA. Antipyretic treatment in young children with fever: acetaminophen, ibuprofen, or both alternating in a randomized, double-blind study. Arch Pediatrics Adol Med. (2006) 160:197– 202. doi: 10.1001/archpedi.160.2.197
- Kramer LC, Richards PA, Thompson AM, Harper DP, Fairchok MP. Alternating antipyretics: antipyretic efficacy of acetaminophen versus acetaminophen alternated with ibuprofen in children. *Clin Pediatrics*. (2008) 47:907–11. doi: 10.1177/0009922808319967
- Zaffanello M, Brugnara M, Angeli S, Cuzzolin L. Acute nonoliguric kidney failure and cholestatic hepatitis induced by ibuprofen and acetaminophen: a case report. *Acta Paediatr.* (2009) 98:903–5. doi: 10.1111/j.1651-2227.2008.01209.x
- Yue Z, Jiang P, Sun H, Wu J. Association between an excess risk of acute kidney injury and concomitant use of ibuprofen and acetaminophen in children, retrospective analysis of a spontaneous reporting system. *Eur J Clin Pharmacol.* (2014) 70:479–82. doi: 10.1007/s00228-0 14-1643-8

Conflict of Interest Statement: The authors declare that the research was conducted in the absence of any commercial or financial relationships that could be construed as a potential conflict of interest.

Copyright © 2019 Trippella, Ciarcià, de Martino and Chiappini. This is an openaccess article distributed under the terms of the Creative Commons Attribution License (CC BY). The use, distribution or reproduction in other forums is permitted, provided the original author(s) and the copyright owner(s) are credited and that the original publication in this journal is cited, in accordance with accepted academic practice. No use, distribution or reproduction is permitted which does not comply with these terms.